Multiple channels for the onset of magnetism in isolated white dwarfs

STEFANO BAGNULO ^{D1} AND JOHN D. LANDSTREET ^{D1, 2}

¹Armagh Observatory & Planetarium College Hill Armagh, BT61 9DG, UK ²University of Western Ontario 1151 Richmond St. N London, N6A 3KT, Ontario, Canada

ABSTRACT

The presence of a strong magnetic field is a feature common to a significant fraction of degenerate stars, yet little is understood about field origin and evolution. New observational constraints from volume-limited surveys point to a more complex situation than a single mechanism valid for all stars. We show that in high-mass white dwarfs, which are probably the results of mergers, magnetic fields are extremely common and very strong, and appear immediately in the cooling phase. These fields may have been generated by a dynamo active during the merging. Lower mass white dwarfs, which are often the product of single star evolution, are rarely detectably magnetic at birth, but fields appear very slowly, and very weakly, in about a quarter of them. What we may see is an internal field produced in an earlier evolutionary stage that gradually relaxes to the surface from the interior. The frequency and strength of magnetic fields continue to increase to eventually rival those of highly-massive stars, particularly after the stars cool past the start of core crystallisation, an effect that could be responsible for a dynamo mechanism similar to the one that is active in Earth's interior.

Keywords: Stellar magnetic fields (1610) — white dwarf stars (1799) — spectropolarimetry (1973)

1. INTRODUCTION

Almost all stars with initial masses below about $8 M_{\odot}$, whether single or in close binary systems, end their nuclear evolution by collapsing to the white dwarf (WD) state. The basic structure and the cooling history of WDs have been understood for many decades (Chandrasekhar 1931; Mestel 1952). However, the vast literature on these objects indicates that many aspects of the formation, structure and cooling of such stars have turned out to be extremely complicated. One aspect of this complication is the presence of global magnetic fields at the surfaces of some, but not all, WDs. The observed fields range in strength from about 30 kG to several hundred MG (Bagnulo & Landstreet 2021). They have a structure organised at a large scale, often dipolelike, and do not appear to evolve on an observable time scale, although an observed field sometimes varies periodically due to WD rotation.

The origin of magnetic fields in WDs is not well understood, but several ideas have been put forward to explain their presence, for example that the currently visible field is a descendant of a field that was present when the star was in a previous evolutionary stage, or that the observed field is generated by a contemporary dynamo excited in the core of a rotating WD by the convection produced by sinking solids when crystallisation begins (Isern et al. 2017; Ginzburg et al. 2022). Another family of field generation mechanisms suggest that a field is produced by close binary evolution, for example by a dynamo acting during a post common envelope phase (Tout et al. 2008; Briggs et al. 2018), or by a dynamo that is active during the merger of a binary pair of WDs which become a single star (García-Berro et al. 2012).

The only way we know to test these theories is to consider their implications for the population of WDs, and compare predictions with observations. However, observations do not automatically give a clear view of possible correlations between the presence of a magnetic field and other characteristics of the star (such as age or mass), because of the prevalent use of output from lowresolution spectroscopy and of magnitude-limited surveys which strongly skew the sample of known magnetic WDs (MWDs) towards hot stars with field strength in

the range $\sim 2-100$ MG, as will be discussed in Sect. 2. A previous attempt to avoid these biases is represented by the spectropolarimetric survey of the 20 pc volume (Bagnulo & Landstreet 2021), in which more than 20% of WDs were found to host magnetic fields. An important characteristics of the local 20 pc volume is that MWDs with $M \leq 0.75 M_{\odot}$ and older than $\sim 2 \,\text{Gyr}$ are quite numerous, more than one out of four WDs, while among 20 WDs younger than 0.5 Gyr, only one is magnetic. The 20 pc volume still includes only a relatively small sample of WDs, none of them belonging to the group of (rare) highly massive WDs. Increasing the volume completely surveyed with spectropolarimetric techniques so as to achieve a significant increase of the survey S/N would require a huge observational effort. It is possible, however, to start the systematic exploration of certain slices of the age-mass space, and obtain a limited yet still unbiased view of the occurrence of the magnetism in, for example, specific age ranges of degenerate stars. Here we report important discoveries from a spectropolarimetric survey of the WDs younger than $\sim 600 \,\mathrm{Myr}$ of the local 40 pc volume.

2. OBSERVATIONAL BIASES IN THE LITERATURE

The first discovery of a magnetic field in a degenerate star was made about fifty years ago via the detection of a signal of broadband circular polarisation, which was ascribed to an effect of dichroism of the continuous opacity caused by the presence of a magnetic field of at least several tens of MG (Kemp et al. 1970). A dozen more WDs were subsequently discovered to be strongly magnetic using the same technique of detection of circular polarisation of the continuum (Landstreet 1992), but since the 1990s, the great majority of MWDs have been discovered via the detection of the Zeeman effect in the spectral lines, either observed with a normal spectrograph sensitive to the light intensity, or via spectropolarimetry, sensitive also to the circular polarisation of the line profiles. A few hundred WDs have been checked for magnetic fields by specifically dedicated spectropolarimetric surveys (e.g. Schmidt & Smith 1995; Putney 1997; Kawka et al. 2007; Kawka & Vennes 2012; Bagnulo & Landstreet 2018, 2021), but the bulk of discoveries of MWDs have been obtained as a byproduct of large spectroscopic surveys carried out in a broader astrophysical context, such as the Sloan Digital Sky Survey (SDSS) (Kepler et al. 2013), or of surveys of WDs not specifically aimed at field detection (Liebert et al. 2003; Napiwotzki et al. 2020). Today, we know of more than 600 MWDs (Ferrario et al. 2015), more than half of which were discovered from low-resolution,

mostly low S/N SDSS data, which are typically sensitive to field strength between 2 and 100 MG (Kepler et al. 2013). Even high-resolution spectroscopy cannot detect fields weaker than a few tens kG because in that lowfield regime, Zeeman splitting is washed out by intrinsic pressure broadening of the spectral lines. At the higher end of field strength (100 MG or more), MWDs may escape detection via spectroscopy because in that regime the magnetic energy becomes comparable to the atomic Coulomb energy, and the position and strength of the components of spectral lines changes to the extent that spectra become difficult to recognise and classify (Wunner et al. 1985). In all WDs that are sufficiently cool to have featureless spectra, the magnetic fields are totally undetectable via spectroscopy (unless their atmospheres are polluted by metal elements). However, due to the dichroism of the continuous opacity (Kemp 1970), starlight is polarised when a strong field is present, hence strongly magnetised WDs may be detected via spectroor broadband polarimetry even when spectroscopically they would appear featureless or unrecognisable.

Circular spectropolarimetry allows us to measure the longitudinal component of the magnetic field, averaged over the stellar disk, with a sensitivity that in WDs with deep lines may be as good as a few hundred Gauss (if the S/N is sufficiently high), and is the technique of choice to detect stellar magnetic fields. However, because several large systematic spectroscopic surveys are continuously run by large research groups, while spectropolarimetric surveys are much less common, and require much higher S/N than spectroscopy, our knowledge of the magnetism of WDs is very strongly skewed towards MWDs with deep spectral lines and with field strength between 1 and 100 MG.

Another important bias comes from the fact that large surveys are often magnitude-limited. This kind of bias is quantified in Figure 1, which shows the histograms of the age distribution of the sample of all WDs present in the local 40 pc volume, and of the age distribution of a sample of similar size of all WDs with magnitude G < 15.5. It clearly appears that young WDs, much brighter than older WDs, are vastly over-represented in magnitude limited surveys. We find that 77% of the WDs of the magnitude-limited sample are younger than $0.5 \,\mathrm{Gyr}$, while they represent only $11\,\%$ of the volumelimited sample. Stars older than $3.5\,\mathrm{Gyr}$ make up $40\,\%$ of the WDs within 40 pc from the Sun, while they represent only 1.5% of the WDs brighter than G = 15.5. Furthermore, due to the way spectral features change with temperature (hence cooling age), magnetic fields are detected with a higher sensitivity in younger WDs than in older WDs. As a result, collecting spectroscopic

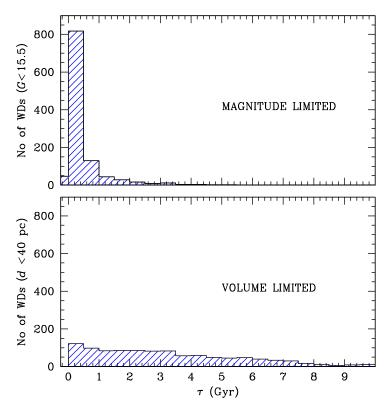


Figure 1. Age distribution of a magnitude limited sample (top panel) and a volume limited sample (bottom panel) of similar size (~ 1000 WDs). Cooling age was estimated using the mass and temperature from the most recent WD catalogue of Gentile Fusillo et al. (2021) assuming that all stars are H-rich, and interpolating the age from the table of the Montreal group (Bédard et al. 2020) using the results for thick hydrogen layer models.

measurements from magnitude-limited surveys may reveal in which kind of star field detection techniques are most effective, rather than the kinds of star in which fields are more frequently present. The ratio of known MWDs of a certain age to the total number of known MWDs may not reflect at all the way in which the frequency of the occurrence of magnetic fields varies with age.

3. NEW OBSERVATIONS

Gaia photometry and parallaxes allow the identification of 1077 WDs (with a probability of WD nature p > 0.75) in the volume of space within 40 pc from the Sun (Gentile Fusillo et al. 2021), and provide estimates for their temperatures and masses. We have then estimated the ages of the stars of this sample by interpolating the Montreal WD evolutionary sequence tables by Bédard et al. (2020), and finally identified about 145 WDs younger than 600 Myr, including about 20 WDs that are within the local 20 pc volume and that were already discussed in a previous survey (Bagnulo & Landstreet 2021). A literature search showed that 11 of the young WDs within 40 pc from the Sun had already been found to be magnetic by previous work, and that another 64 had been observed in spectropolarimetric mode and found non-magnetic (details are given in App. B).

For our new observations we have used the FOcal Reducer and low dispersion Spectrograph (FORS2) instrument of the ESO Very Large Telescope (Appenzeller et al. 1998), the Echelle SpectroPolarimetric Device for the Observation of Stars (ESPaDOnS) instrument of the Canada-France-Hawaii telescope (Donati et al. 2006), and the Intermediate-dispersion Spectrograph and Imaging System (ISIS) on the William Herschel Telescope. With these instruments we obtained 107 new spectropolarimetric observations of 85 young WDs between 20 and 40 pc from the Sun. Among them, 58 had never been observed in polarimetric mode before; for the majority of the remaining 27 stars, we improved the sensitivity of the measurements typically by at least a factor of 5. Only a dozen stars, mostly with ages in the range 0.5–0.6 Gyr, were left unchecked for magnetic field. Observing strategy, data reduction, and results for individual stars are described in detail in App. A, where we report the discovery of a strong magnetic field in the high-mass star WD 1008-242 = UCAC4 328-061594, a confirmed detection of a weak field in the high-mass WD 0232+525 (Bagnulo & Landstreet 2021), a probable but to be confirmed detection of a weak field in the average mass star WD 1704+481.1, and no field detection in any of the remaining 82 young WDs.

4. RESULTS

Our new spectropolarimetric observations, combined with previous data collected in volume-limited samples, show that $\sim 10\%$ of WDs younger than 0.6 Gyr and within 40 pc from the Sun are magnetic. Remarkably, the mass distribution of the young MWDs is highly skewed towards the highest values. Although $\sim 0.6\%$ of the WDs of the 40 pc volume younger than 600 Myr have $M \geq 1.1 M_{\odot}$, more than half of the young MWDs of the same volume are in that mass range, and ten out of the 12 (or 13) young MWDs have $M \ge 0.75 M_{\odot}$. The average mass of the MWDs younger than 0.6 Gyr is $0.98 M_{\odot}$ (with a scattering of ~ $0.26 M_{\odot}$), while the average mass of the nMWDs in the same age range is $0.62 \pm 0.14 M_{\odot}$. This is in stark contrast to what is observed in stars with cooling age $\geq 2 \,\mathrm{Gyr}$, among which the average mass of MWDs is practically indistinguishable than that of nMWDs $(0.65 \pm 0.12 M_{\odot})$ and $0.62 \pm 0.13 M_{\odot}$ for the MWDs and nMWDs, respectively). Previous literature has repeatedly highlighted that the average mass of MWDs is higher than the average mass of nMWDs (Liebert 1988; Kepler et al. 2013; McCleery et al. 2020). The new results provide a clearer view: young MWDs are generally highly massive, while magnetic fields appear in lower mass WDs only when they are older. Therefore, the average mass of younger MWDs is higher than the average mass of older MWD.

Figure 2 shows the position of all WDs of the 20 pc volume plus all observed young WDs of the local 40 pc volume (for a total of 264 stars), in a diagram of mass versus cooling age τ . Notice that although different volumes are combined, each half of the diagram refers to a volume-limited sample.

The picture that we infer is that, among the WDs younger than 0.6 Gyr, almost all those with $M > 1.1 M_{\odot}$ are magnetic (~ 85%), and almost all those with $M \leq 0.75 M_{\odot}$ are non-magnetic ($\leq 2.5\%$). Furthermore, the field strengths of all high-mass MWDs except one are very high (ranging from ~ 3 to 300 MG), while the fields of the few lower mass MWDs are much weaker in strength, mostly of order of tens of kG, and stay weak for a long time: among lower mass WDs, the youngest one that shows a MG field is almost 2 Gyr old. In the intermediate mass regime between 0.75 and $0.95M_{\odot}$, three out of 20 young WDs are magnetic. Two of these MWDs have very weak fields, one has a very strong field.

These stars may belong to an overlap region between lower (normal) mass, mostly nMWDs, and high-mass, mostly magnetic WDs. The star with the strongest field (700 MG) has $M = 0.9 M_{\odot}$ and may well belong to the category of high-mass, high-field strength WDs. The mass range 0.95 to $1.10 M_{\odot}$ is not probed by our observations in young stars, and clearly more data are needed to better sample the transition mass region, as current data leave a certain degree of arbitrariness in the definition of the mass threshold values.

5. INTERPRETATION

The fundamental discovery emerging from the new data is the clear identification of two populations distinguished by very different typical masses, that exhibit entirely different evolutions of magnetism. Among the most massive WDs, which represent a tiny minority of all WDs, large magnetic fields are frequent and emerge to the stellar surface immediately or shortly (within hundreds of Myr) after the start of the cooling phase, with typical strengths that are among the largest observed in WDs, often above 100 MG. Among the young WDs with masses below $\sim 0.75 M_{\odot}$, values that are perfectly typical of the large majority of WDs, magnetic fields are extremely rare, down to field detection limits of a few kG, and the few fields found are among the weakest ones found in degenerate stars. The strength and frequency of the surface fields of lower mass WDs grow slowly with time: among lower mass WDs, the youngest one that shows a MG field is almost 2 Gyr old; then 11 out of 64 WDs older than 3 Gyr with $M \leq 0.75 M_{\odot}$ have a magnetic field with strength in the same range as that typical of high-mass, young strongly magnetic WDs. Old, weakly magnetic WDs are also present, and may well be more numerous than found, because weak fields are difficult to detect in cool WDs, unless strong metal lines are present. It is remarkable how well our new, statistically strong, and evolutionarily clear picture agrees with the trends extracted from very heterogeneous data by Valyavin & Fabrika (1999), who had suggested already the existence of two populations of MWDs similar to those found in this survey.

Mass is normally a conserved quantity as a single WD cools, so the two groups maintain their identities as they cool. The evolution of the frequency of the occurrence of MWDs in these two groups of stars with time is visualised in the left panels of Fig. 3. Now we consider how these two very different evolution paths may have arisen.

The most massive MWDs are often supposed to have been formed by an evolution pathway involving the merger of two WDs created during the evolution of a

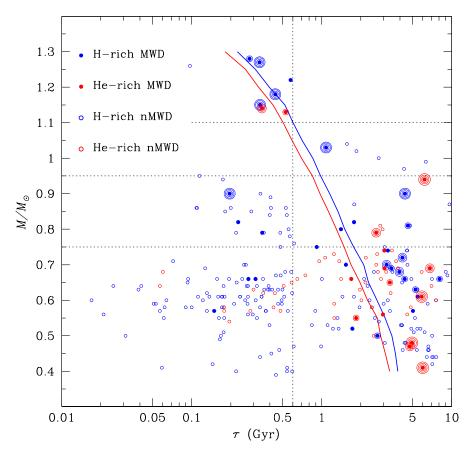


Figure 2. Age-mass diagram using data obtained for all WDs of the local 20 pc volume and most of the WDs younger than 0.6 Gyr up to 40 pc from the Sun. Stellar parameters are obtained as explained in App. B and given in Table 2. Filled dots identify MWDs with fields below 1 MG; filled dots surrounded by one circle represent MWDs with field strength between 1 and 10 MG, filled dots surrounded by two circles represent MWDs with field strength between 10 and 100 MG, and filled dots surrounded by three circles represent MWDs with field strength \geq 100 MG. Solid curves represent the onset of crystallisation; the red line refers to thin hydrogen layer models, and the blue line to thick hydrogen layers models as provided by theoretical computations (Bédard et al. 2020). The vertical dotted line marks the age limit of the 40 pc survey; the horizontal dotted lines mark the mass boundaries discussed in the text.

close binary system (Ferrario et al. 1997; Dobbie et al. 2012). It has been argued that such a merger could lead to the generation of a very strong magnetic field, and it seems plausible that such a field would almost immediately be present at the WD surface (García-Berro et al. 2012). Furthermore, this merger event would generally be expected to leave a strong footprint in the form of a very rapid rotation of the resulting star, a feature that is found in several massive MWDs (Barstow et al. 1995; Schmidt & Norsworthy 1991; Pshirkov et al. 2020). An alternative formation route for the most massive MWDs might be through single-star evolution from the most massive main sequence stars that collapse to become WDs at the end of their lives. The detection of strong magnetic fields in three massive WDs belonging to young clusters has led to the claim that intermediatemass main sequence stars (with $M \geq 5 M_{\odot}$) have a high probability of producing relatively massive MWDs (Richer et al. 2019; Caiazzo et al. 2020). However, this hypothesis does not find support in the larger number of spectroscopically observed WDs of $M \approx 1 M_{\odot}$ in other young clusters for which no magnetic fields are reported (Cummings et al. 2018), and which are also very probably produced by single star evolution. In addition, it is unclear why such a mechanism would frequently or rapidly generate a magnetic field in WDs descended from stars with main sequence mass higher than a certain value, but would cease to be effective in WDs descended from less massive progenitors. Therefore we provisionally adopt the binary merger hypothesis for the formation of the most massive and strongly magnetic WDs of our sample.

We next consider the possible origin of the rare weak fields in the main sample of the youngest normal-mass WDs, in which magnetism is so rare and so weak. In such stars, there does not seem to be any proposed dy-

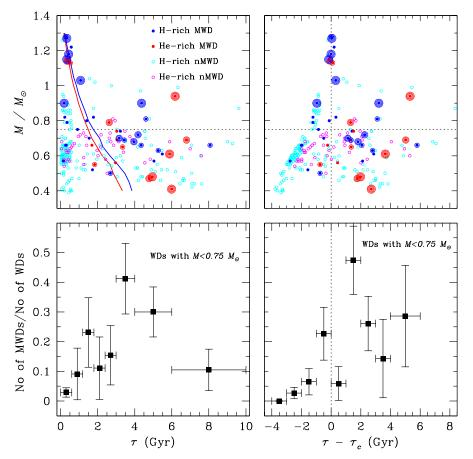


Figure 3. Top panels: Magnetic and non magnetic WDs in a age-mass diagram, with age expressed in a linear scale. The meaning of the symbols is the same as in Fig. 2. Bottom panels: the observed distribution of the ratio between MWDs and total number of WDs with $M \leq 0.75 M_{\odot}$. The left panels refer to the cooling age, while in the right panels the age is counted from the onset of crystallisation, which varies from star to star according to mass.

namo mechanism acting in the interior of the WDs, at least until they cool enough for core crystallisation to begin. We deduce that the fields that begin to appear very weakly in young WDs, and appear more and more strongly as time goes on during the first 2 or 3 Gyr, are probably fields left from earlier stages of evolution in the interior of newly formed normal-mass WDs. If this is the case, it appears that we may be witnessing the relaxation of a pre-existing field buried in the interior of a WD during its evolution as a main sequence or giant star. The relaxation time should probably be of the order of the global field decay timescale, which is estimated of the order of 2 Gyr (Fontaine et al. 1973). This time scale would roughly agree with the time scale over which we find fields emerging to the surfaces of MWDs. The way in which such relaxation might occur has been studied using numerical MHD simulations by Braithwaite & Spruit (2004), who have shown that an arbitrary initially unstable, complex field relaxes rather rapidly to a mixture of an interior toroidal field and a global poloidal (dipolar) field, which is stable. The dipolar field, which is what appears at the surface, continues to increase in strength even though the global interior field is decreasing due to resistivity.

If this picture is correct, we have not solved the puzzle of the origin of the fields observed in some normal-mass WDs, but merely displaced the origin to an earlier or later mechanism. One possible field origin may be the magnetic fields apparently detected by using asteroseismology tools on Kepler photometry (Stello et al. 2016) in the cores of some red giants. Another possible source could be a dynamo operating in a shell undergoing fusion (Kissin & Thompson 2015). In contrast, the nearly total lack of fields in the youngest normal-mass WDs may pose a serious problem for one of the oldest theories of WD field origins, the retention (freezing) and amplification of the magnetic flux observed in the atmospheres of the (chemically peculiar) Ap and Bp main sequence stars (Woltjer 1964; Landstreet 1967; Angel et al. 1981). It is not at all clear why the magnetic surface flux observed on the main sequence should retreat into the stellar interior later in evolution, only to very slowly leak back out to the stellar surface long after the formation of the WD.

It has been remarked that cool WDs that exhibit metal lines in their spectra are more frequently magnetic than any other class of WDs (Hollands et al. 2017; Kawka et al. 2019; Bagnulo & Landstreet 2019; Kawka et al. 2021), and this has been seen as a hint that the presence of a magnetic field is an effect of accretion from a debris disk (Farihi et al. 2011; Kawka & Vennes 2014). However, this correlation can be simply interpreted as the combination of the increase of the frequency of magnetic fields with cooling age and the fact that the presence of metal lines in cool stars enormously increases the sensitivity of the magnetic field measurements (Hollands et al. 2017; Bagnulo & Landstreet 2020). The latter interpretation seems supported by the fact that among older WDs of the 20 pc volume, the frequency of the occurrence of the magnetic field is similar in WDs that exhibit metal lines in their spectra, and in WDs that do not show metal lines (Bagnulo & Landstreet 2021).

In recent years there has been much discussion about whether the magnetic field of WDs could be generated by a dynamo mechanism similar to the one that produces the fields of the Earth and of M dwarfs. This dynamo would be powered by the core convection that occurs when the WD degenerate core begins to crystallise in the presence of stellar rotation. Initial estimates suggested that this mechanism would require quite rapid rotation, and would at most be able to produce fields of order 1 MG (Isern et al. 2017). Since the original formulation of the theory, two significant modifications have been proposed that extend considerably its potential importance. First, that the field generated by this dynamo is orders of magnitude stronger than that originally estimated, in such a way to justify the observed range of field strengths (Schreiber et al. 2021). Secondly, that the convection is much slower than originally estimated (Ginzburg et al. 2022). These modifications lead to a dynamo that requires much less rapid rotation and one that readily produces fields of the order of 100 MG, suggesting more strongly that crystallisation might play an important part in producing the fields in about 20% of normal-mass WDs older than about $\sim 2 - 3 \,\mathrm{Gyr}$.

The boundary of physical conditions under which a crystallisation-driven dynamo could begin to operate is shown in Fig. 2 and in the top panels of Fig. 3 with two close oblique lines which refer, respectively, to WDs with almost no H envelope, and WDs with thick H envelopes. These two lines provide an estimate of the uncertainty of the age at which crystallisation starts for any particular

WD. It is clear that some fields arise well before crossing the crystallisation line. Therefore this dynamo cannot be the only source of magnetic fields in lower mass WDs. However, the frequency of MWDs appears to increase after the crystallisation line. This is explored more quantitatively in the right-hand panels of Fig. 3 in which the abscissa coordinate is cooling time measured before and after the onset of crystallisation for each mass. This figure shows a steady rise in the magnetic WD fraction as a function of this time, both before and after the onset of crystallisation. The MWD frequency among normalmass WDs does not change as the crystallisation boundary is crossed, but approximately doubles as another Gyr elapses, before falling off, perhaps because of ohmic decay, or perhaps simply because in older stars, which are generally faint and featureless, only fields stronger than a few MG may be detected. It appears that the crystallisation dynamo may well contribute significantly to the normal-mass, old, cool MWD cohort. To better understand its role, future observations should target WDs just before and after the beginning of the crystallisation phase.

Based on observations obtained at with the FORS2 instrument at the ESO Telescopes at the La Silla Paranal Observatory under program ID 109.235.Q001, 108.2206.001, 108.2206.002, and 0101.D-0103(C); with ESPaDOnS on the Canada-France-Hawaii Telescope (CFHT) (operated by the National Research Council (NRC) of Canada, the Institut National des Sciences de l'Univers of the Centre National de la Recherche Scientifique (CNRS) of France, and the University of Hawaii), under programmes 15BC05, 16AC05, 16BC01, 17AC01, 18AC06, 18BC02, 21BC002 and 22AC023; and with the ISIS instrument at the William Herschel Telescope (operated on the island of La Palma by the Isaac Newton Group), under programmes P15 in 18B, P10 in 19A and P8 in 19B. The observations at the CFHT were performed with care and respect from the summit of Maunakea which is a significant cultural and historic site. All raw data and calibrations of FORS2, ISIS and ESPaDOnS data are available at the observatory archives: ESO archive at https://archive.eso.org; Astronomical Data Centre at http://casu.ast.cam.ac.uk/casuadc/; and the Canadian Astronomical Data Centre athttps://www.cadc-ccda.hia-iha.nrc-cnrc.gc.ca/en/. This work has made use of data from the European Space Agency (ESA) mission Gaia (https://www.cosmos.esa.int/ gaia), processed by the Gaia Data Processing and Analysis Consortium (DPAC, https://www.cosmos.esa.int/web/ gaia/dpac/consortium). Funding for the DPAC has been provided by national institutions, in particular the institutions participating in the Gaia Multilateral Agreement. JDL acknowledges the financial support of the Natural Sciences and Engineering Research Council of Canada (NSERC), funding reference number 6377-2016.

REFERENCES

- Angel, J. R. P., Borra, E. F., & Landstreet, J. D. 1981, ApJS, 45, 457, doi: 10.1086/190720
- Appenzeller, I., Fricke, K., Fürtig, W., et al. 1998, The Messenger, 94, 1
- Aznar Cuadrado, R., Jordan, S., Napiwotzki, R., et al. 2004, A&A, 423, 1081, doi: 10.1051/0004-6361:20040355
- Bagnulo, S., Landolfi, M., Landstreet, J. D., et al. 2009, PASP, 121, 993, doi: 10.1086/605654
- Bagnulo, S., & Landstreet, J. D. 2018, A&A, 618, A113, doi: 10.1051/0004-6361/201833235
- -. 2019, A&A, 630, A65,

doi: 10.1051/0004-6361/201936068

- —. 2020, A&A, 643, A134,
 doi: 10.1051/0004-6361/202038565
- -. 2021, MNRAS, 507, 5902, doi: 10.1093/mnras/stab2046
- Bagnulo, S., Szeifert, T., Wade, G. A., Landstreet, J. D., & Mathys, G. 2002, A&A, 389, 191,
- doi: 10.1051/0004-6361:20020606Barstow, M. A., Jordan, S., O'Donoghue, D., et al. 1995,
- MNRAS, 277, 971, doi: 10.1093/mnras/277.3.971
- Bédard, A., Bergeron, P., Brassard, P., & Fontaine, G. 2020, ApJ, 901, 93, doi: 10.3847/1538-4357/abafbe
- Braithwaite, J., & Spruit, H. C. 2004, Nature, 431, 819, doi: 10.1038/nature02934
- Briggs, G. P., Ferrario, L., Tout, C. A., & Wickramasinghe,
 D. T. 2018, MNRAS, 478, 899,
 doi: 10.1093/mnras/sty1150
- Caiazzo, I., Heyl, J., Richer, H., et al. 2020, ApJL, 901, L14, doi: 10.3847/2041-8213/abb5f7
- Chandrasekhar, S. 1931, ApJ, 74, 81, doi: 10.1086/143324
- Cummings, J. D., Kalirai, J. S., Tremblay, P. E., Ramirez-Ruiz, E., & Choi, J. 2018, ApJ, 866, 21, doi: 10.3847/1538-4357/aadfd6
- Dobbie, P. D., Baxter, R., Külebi, B., et al. 2012, MNRAS, 421, 202, doi: 10.1111/j.1365-2966.2012.20291.x
- Donati, J.-F., Howarth, I. D., Bouret, J.-C., et al. 2006, MNRAS, 365, L6, doi: 10.1111/j.1745-3933.2005.00115.x
- Donati, J. F., Morin, J., Petit, P., et al. 2008, MNRAS, 390, 545, doi: 10.1111/j.1365-2966.2008.13799.x
- Dufour, P., Blouin, S., Coutu, S., et al. 2017, in Astronomical Society of the Pacific Conference Series, Vol. 509, 20th European White Dwarf Workshop, ed.
 P. E. Tremblay, B. Gaensicke, & T. Marsh, 3. https://arxiv.org/abs/1610.00986
- Farihi, J., Dufour, P., Napiwotzki, R., & Koester, D. 2011, MNRAS, 413, 2559,
 - doi: 10.1111/j.1365-2966.2011.18325.x
- Ferrario, L., de Martino, D., & Gänsicke, B. T. 2015, SSRv, 191, 111, doi: 10.1007/s11214-015-0152-0

- Ferrario, L., Vennes, S., Wickramasinghe, D. T., Bailey, J. A., & Christian, D. J. 1997, MNRAS, 292, 205, doi: 10.1093/mnras/292.2.205
- Fontaine, G., Thomas, J. H., & van Horn, H. M. 1973, ApJ, 184, 911, doi: 10.1086/152381
- García-Berro, E., Lorén-Aguilar, P., Aznar-Siguán, G., et al. 2012, ApJ, 749, 25, doi: 10.1088/0004-637X/749/1/25
- Gentile Fusillo, N. P., Tremblay, P. E., Cukanovaite, E., et al. 2021, MNRAS, 508, 3877, doi: 10.1093/mnras/stab2672
- Ginzburg, S., Fuller, J., & Kawka, A. 2022, arXiv e-prints, arXiv:2202.12902. https://arxiv.org/abs/2202.12902
- Hollands, M. A., Koester, D., Alekseev, V., Herbert, E. L.,
 & Gänsicke, B. T. 2017, MNRAS, 467, 4970,
 doi: 10.1093/mnras/stx250
- Isern, J., García-Berro, E., Külebi, B., & Lorén-Aguilar, P. 2017, ApJL, 836, L28, doi: 10.3847/2041-8213/aa5eae
- Jordan, S., Aznar Cuadrado, R., Napiwotzki, R., Schmid, H. M., & Solanki, S. K. 2007, A&A, 462, 1097, doi: 10.1051/0004-6361:20066163
- Kawka, A., & Vennes, S. 2012, MNRAS, 425, 1394, doi: 10.1111/j.1365-2966.2012.21574.x
- -. 2014, MNRAS, 439, L90, doi: 10.1093/mnrasl/slu004
- Kawka, A., Vennes, S., Allard, N. F., Leininger, T., & Gadéa, F. X. 2021, MNRAS, 500, 2732, doi: 10.1093/mnras/staa3421
- Kawka, A., Vennes, S., Ferrario, L., & Paunzen, E. 2019, MNRAS, 482, 5201, doi: 10.1093/mnras/sty3048
- Kawka, A., Vennes, S., Schmidt, G. D., Wickramasinghe,
 D. T., & Koch, R. 2007, ApJ, 654, 499,
 doi: 10.1086/509072
- Kemp, J. C. 1970, ApJ, 162, 169, doi: 10.1086/150643
- Kemp, J. C., Swedlund, J. B., Landstreet, J. D., & Angel, J. R. P. 1970, ApJL, 161, L77, doi: 10.1086/180574
- Kepler, S. O., Pelisoli, I., Jordan, S., et al. 2013, MNRAS, 429, 2934, doi: 10.1093/mnras/sts522
- Kissin, Y., & Thompson, C. 2015, ApJ, 809, 108, doi: 10.1088/0004-637X/809/2/108
- Koester, D., Dreizler, S., Weidemann, V., & Allard, N. F. 1998, A&A, 338, 612
- Landstreet, J. D. 1967, Physical Review, 153, 1372, doi: 10.1103/PhysRev.153.1372
- -. 1992, A&A Rv, 4, 35, doi: 10.1007/BF00873569
- Landstreet, J. D., & Bagnulo, S. 2019a, A&A, 623, A46, doi: 10.1051/0004-6361/201834638
- —. 2019b, A&A, 628, A1,
 doi: 10.1051/0004-6361/201936009

- —. 2020, A&A, 634, L10,
 doi: 10.1051/0004-6361/201937301
- Landstreet, J. D., Bagnulo, S., Valyavin, G., & Valeev, A. F. 2017, A&A, 607, A92,
- doi: 10.1051/0004-6361/201731432
- Landstreet, J. D., Bagnulo, S., Valyavin, G. G., et al. 2012, A&A, 545, A30, doi: 10.1051/0004-6361/201219829
 —. 2015, A&A, 580, A120, doi: 10.1051/0004-6361/201526434
- Liebert, J. 1988, PASP, 100, 1302, doi: 10.1086/132322
- Liebert, J., Angel, J. R. P., Stockman, H. S., Spinrad, H.,
- & Beaver, E. A. 1977, ApJ, 214, 457, doi: 10.1086/155271
- Liebert, J., Bergeron, P., & Holberg, J. B. 2003, AJ, 125, 348, doi: 10.1086/345573
- Liebert, J., Bergeron, P., Schmidt, G. D., & Saffer, R. A. 1993, ApJ, 418, 426, doi: 10.1086/173403
- McCleery, J., Tremblay, P.-E., Gentile Fusillo, N. P., et al. 2020, MNRAS, 499, 1890, doi: 10.1093/mnras/staa2030
- McCook, G. P., & Sion, E. M. 1977, A Catalogue of spectroscopically identified white dwarfs
- -. 1999, ApJS, 121, 1, doi: 10.1086/313186
- Mestel, L. 1952, MNRAS, 112, 583, doi: 10.1093/mnras/112.6.583
- Napiwotzki, R., Karl, C. A., Lisker, T., et al. 2020, A&A, 638, A131, doi: 10.1051/0004-6361/201629648
- Pshirkov, M. S., Dodin, A. V., Belinski, A. A., et al. 2020, MNRAS, 499, L21, doi: 10.1093/mnrasl/slaa149
- Putney, A. 1997, ApJS, 112, 527, doi: 10.1086/313037

- Richer, H. B., Kerr, R., Heyl, J., et al. 2019, ApJ, 880, 75, doi: 10.3847/1538-4357/ab2874
- Schmidt, G. D., Elston, R., & Lupie, O. L. 1992, AJ, 104, 1563, doi: 10.1086/116341
- Schmidt, G. D., & Norsworthy, J. E. 1991, ApJ, 366, 270, doi: 10.1086/169559
- Schmidt, G. D., & Smith, P. S. 1995, ApJ, 448, 305, doi: 10.1086/175962
- Schreiber, M. R., Belloni, D., Gänsicke, B. T., Parsons, S. G., & Zorotovic, M. 2021, Nature Astronomy, doi: 10.1038/s41550-021-01346-8
- Stello, D., Cantiello, M., Fuller, J., et al. 2016, Nature, 529, 364, doi: 10.1038/nature16171
- Swedlund, J. B., Wolstencroft, R. D., Michalsky, Jr., J. J., & Kemp, J. C. 1974, ApJL, 187, L121, doi: 10.1086/181412
- Tout, C. A., Wickramasinghe, D. T., Liebert, J., Ferrario,
 L., & Pringle, J. E. 2008, MNRAS, 387, 897,
 doi: 10.1111/j.1365-2966.2008.13291.x
- Valyavin, G., & Fabrika, S. 1999, in Astronomical Society of the Pacific Conference Series, Vol. 169, 11th European Workshop on White Dwarfs, ed. S. E. Solheim & E. G. Meistas, 206
- Woltjer, L. 1964, Nature, 201, 803, doi: 10.1038/201803a0
- Wunner, G., Roesner, W., Herold, H., & Ruder, H. 1985, A&A, 149, 102

APPENDIX

A. NEW OBSERVATIONS

All our new observations target WDs within 40 pc from the Sun and younger than 0.6 Gyr, identified as explained in App. B. Observing strategy and data reduction are described in detail in numerous previous papers (Bagnulo & Landstreet 2018; Landstreet et al. 2015, 2017), and so are the methods used to measure the longitudinal field from polarised spectral lines (Landstreet et al. 2017; Bagnulo & Landstreet 2018; Landstreet & Bagnulo 2019a). Briefly, the beam-swapping technique is used to minimise the impact of instrumental polarisation (Bagnulo et al. 2009), typically taking four exposures with the retarder waveplate at position angles $\alpha = -45^{\circ}$, $+45^{\circ}$, -45° . For data obtained with ISIS and FORS2, bias-subtraction, background subtraction, flux extraction and wavelength calibration were performed using standard IRAF routines, while the reduced Stokes V/I profiles were obtained with simple Fortran routines by combining the various beams according to

$$\frac{V}{I} = \frac{1}{2} \left\{ \left(\frac{f_{\parallel} - f_{\perp}}{f_{\parallel} + f_{\perp}} \right)_{\alpha = -45^{\circ}} - \left(\frac{f_{\parallel} - f_{\perp}}{f_{\parallel} + f_{\perp}} \right)_{\alpha = +45^{\circ}} \right\},\tag{A1}$$

where f_{\parallel} and f_{\perp} are the flux measured in the parallel and perpendicular beam of the beam splitting device (a Wollaston prism in FORS2 and a Savart plate for ISIS), respectively. ESPaDOnS data were reduced by the pipeline LibreEsprit (Donati et al. 2008). The uncertainty of the V/I profile in a spectral bin is approximately given by the inverse of the signal-to-noise ratio accumulated in that spectral bin adding up the fluxes measured in both beams at all positions of the retarder waveplate (Bagnulo et al. 2009). Field measurements were then obtained by minimising the expression:

$$\chi^2 = \sum_i \frac{(y_i - \langle B_z \rangle x_i - b)^2}{\sigma_i^2} , \qquad (A2)$$

where, for each spectral point i, $y_i = V(\lambda_i)/I(\lambda_i)$, $x_i = -g_{\text{eff}}C_z\lambda_i^2(1/I_i \times dI/d\lambda)_i$, and b is a constant introduced to account for possible spurious polarisation in the continuum, g_{eff} is the effective landé factor, and

$$C_z = \frac{e}{4\pi m_{\rm e}c^2} \qquad (\simeq 4.67 \times 10^{-13} \,\text{\AA}^{-1} \,\text{G}^{-1}) \tag{A3}$$

where e is the electron charge, m_e the electron mass, and c the speed of light. The alignment of the polarimetric optics was checked by measuring the magnetic field of well known magnetic stars, WD 1900+705 in case of ISIS, and the Ap star HD 94660 in case of FORS2, which both display a nearly constant longitudinal field. For example, we know that HD 94660 shows a longitudinal field, measured from the H Balmer lines, of ~ -2.0 kG (Bagnulo et al. 2002). We observed this star on night 2021-12-28 and measured $\langle B_z \rangle = -2.09 \pm 0.01$ kG. The spectral analysis of HD 94660 is illustrated in Fig. 4, while an example with a WD is shown in Fig. 5. We note that in both cases, no obvious Zeeman effect is visible in the intensity profiles of the spectral lines, but the presence of a magnetic field is revealed by the analysis of their circular polarisation.

The observing log is given in Table 1. We confirm the discovery of a magnetic field (with ISIS and ESPaDOnS) in WD 0232+525, a discovery that was already anticipated in a previous work (Bagnulo & Landstreet 2021), and of a signal of circular polarisation in the continuum of WD 1008–242 of order 1% with FORS2 (see Fig. 6), that we interpret with the presence of a ~ 150 MG magnetic field (based on some semi-empirical rules that associate the fraction of circular polarisation to the magnetic field strength Bagnulo & Landstreet 2020). Detection of a weak field was obtained with ESPaDOnS on star WD 1704+481.1, but this detection definitely needs to be checked again with future observations. No field was found in any of the remaining observed stars (see Table 1).

B. DATA USED IN THIS WORK

All data used in this paper are shown in Table 2 and include two volume limited samples of WDs that have been checked for the presence of a magnetic field, which means that either a field has been firmly detected either via spectroscopic or spectropolarimetric techniques, or highly-sensitive field measurements have been performed by spectropolarimetric techniques, resulting into non-detection. The first sample includes virtually all WDs within 20 pc

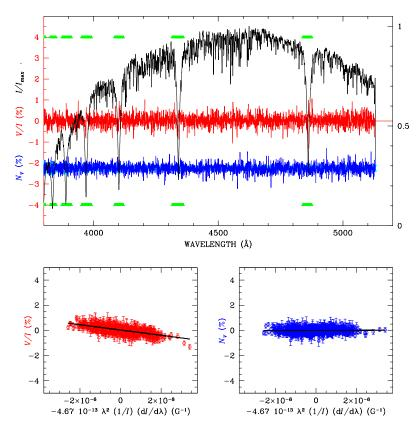


Figure 4. In the upper panel, the black solid line shows the intensity profile of the magnetic Ap star HD 94660, normalised to its maximum (its scale is given in the right axis). The shape of the intensity is due to the star's spectral energy distribution convolved with the transmission function of the atmosphere + telescope optics + instrument. The red solid line shows the V/I profile (in % units, the scale is on the left-hand axis) and the blue solid line is the null profile offset by -2.25% for display purpose. The null profile is the difference between the V/I profiles measured from two different pairs of exposures, and represents an experimental estimate of the noise. Photon-noise error bars are also shown centred around -2.25% and appear as a light blue background. Spectral regions highlighted by green bars have been used to determine the $\langle B_z \rangle$ value from H Balmer lines. The two bottom panels show the best-fit obtained by minimising the expression of Eq. (A2) using the V/I profiles (left panel) and the null profiles (right panel). Data were obtained with FORS2 using grism 1200B.

from the Sun, already analysed by Bagnulo & Landstreet (2021). The second sample, which was newly obtained for this work, is a nearly complete extension to the local 40 pc volume of the population of WDs younger than 0.6 Gyr, the list of which was identified with the help of the catalogue by Gentile Fusillo et al. (2021). All together, Table 2 includes $\simeq 99\%$ all of WDs of the local 20 pc volume and $\simeq 90\%$ of WDs younger than 0.6 Gyr within 40 pc from the Sun.

All stellar ages (col. 8) were estimated by us using the online cooling tables of the Montreal group (Bédard et al. 2020), and a two-dimensional logarithmic interpolation on the effective temperature (given in col. 6) and mass (given in col. 7) deduced from Gaia photometry by Gentile Fusillo et al. (2021). We used thick hydrogen layer models for H-rich atmospheres, thin hydrogen layer models for He-rich atmospheres – the chemical composition of the atmosphere (col. 5) was obtained from the literature or from visual inspection of our spectra. Column 10 shows the estimate of the star's average mean field modulus $\langle |B| \rangle$ obtained as explained by Bagnulo & Landstreet (2021); a zero value means that field was not detected even with polarimetric techniques. Literature (identified thanks to the SIMBAD database) and observatory archives were searched for field detection to complement our new dataset of observations of WDs – references to field measurements are given in col. 11. The Montreal White Dwarf Database (Dufour et al. 2017) was also used for the analysis of various individual stars. We note that in the previous 20 pc volume survey by Bagnulo & Landstreet (2021), stellar parameters were estimated using the various modelling results available in the literature,

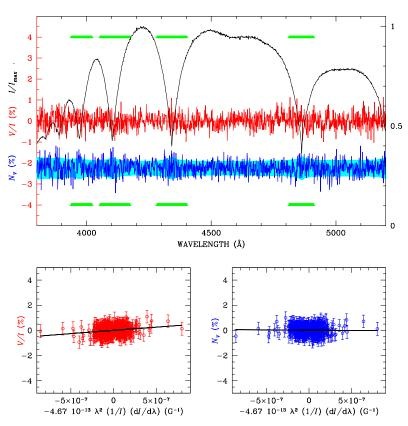


Figure 5. Same as for Fig. 4, for the weakly magnetic star WD 0232+525 = EGGR 314, observed with the blue arm of ISIS. Note the shorter range of the *x*-axis, with respect to Fig. 4, due to the fact that the Balmer lines of the WD are much broader than those of the main sequence Ap star HD 94660.

many of which pre-dated Gaia. These data have been revised as explained above, therefore some parameters reported in Table 2 may slightly differ from those given in Table 2 of Bagnulo & Landstreet (2021).

In our compilation we found it useful to stick to a simple and homogeneous nomenclature of the stars, and in col. 1 of both Table 1 and 2 we use the naming system based on 1950 coordinates created at the Villanova University, which was originally introduced by McCook & Sion (1977), and more explicitly defined by McCook & Sion (1999) as "WD" followed by the first four digits of the right ascension, the sign of the declination, the first two digits of the declination, and a third digit in which minutes of declination are expressed as the truncated fraction of degree. Some names were given incorrectly in the past, frequently because the third digit of declination was rounded instead of being truncated, but we have not changed that name if it had been already used in previous literature. Many stars of Table 2 have been baptised in the Villanova system for the first time in this work, and the Simbad main identifier can be found in col. 2 of Table 2. Magnetic WDs are identified with the symbol "H" in their spectral classification of col. 3.

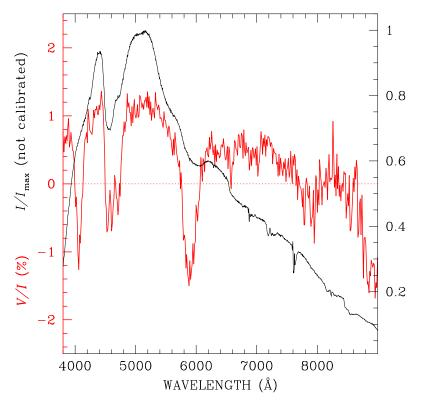


Figure 6. FORS2 observations of WD 1008-242 obtained with grism 300V. The black solid line shows the non-calibrated flux, normalised to its maximum value (scale on the right *y*-axis) and the red solid line is the circular polarisation expressed in percent (scale on the left *y*-axis).

Table 1. New magnetic field measurements of young WDs between 20 and 40 pc.

STAR	INSTRUMENT	Grism/	DATE	UT	Exp	S/N	$\langle B_z \rangle$
51110		Grating	yyyy-mm-dd	hh:mm	(s)	$Å^{-1}$	(kG)
WD 0000-170	FORS2	600B	2021-08-21	04:45	3000	485	-2.58 ± 1.20
WD 0002 + 729	ISIS	R600B	2019-10-12	00:14	3600	215	2.29 ± 1.12
112 0002 1120	1010	R1200R	2010 10 12	00.11	0000	165	-0.58 ± 1.05
WD 0125+135	FORS2	1200R	2021-08-22	05:08	2800	400	-0.64 ± 0.71
110 0120 100	ESPaDOnS	120010	2021-00-22	05:03	2800	34	-4.40 ± 3.84
WD0126 + 508	ESPaDOnS		2021-08-29	13:16	3000	145	0.06 ± 1.10
WD 0133-116	FORS2	1200R	2021-08-23	04:37	2800	440	0.25 ± 0.70
WD 0134+833	ESPaDOnS	120010	2016-10-14	08:39	3360	170	-0.82 ± 0.57
WD 0145 + 234	ISIS	R600B	2019-10-07	01:53	3600	320	-0.37 ± 1.05
		R1200R		01.00		230	1.56 ± 0.83
WD0205 + 250	ESPaDOnS		2015-11-02	09:26	4620	264	$1.01{\pm}0.64$
WD 0214+568	ESPaDOnS		2021-08-31	10:08	3600	139	$-0.84{\pm}1.0$
WD 0227+050	ESPaDOnS		2016-08-13	14:53	3360	212	$1.12{\pm}0.45$
WD0231 + 570	ISIS	R600B	2019-10-07	03:04	3600	310	-0.86 ± 1.13
		R1200R				220	$-0.55 {\pm} 0.53$
WD0232 + 525	ISIS	R600B	2019-10-08	10:10	3600	335	5.02 ± 1.22
		R1200R				230	$2.72{\pm}1.69$
	ISIS	R600B	2019-10-10	02:02	3600	295	$3.82{\pm}1.47$
		R1200R				205	$4.25 {\pm} 0.99$
	ESPaDOnS		2021-11-27	05:14	4200	155	$-5.60{\pm}1.40$
WD0311 - 563	FORS2	1200B	2021-08-23	05:48	3000	455	$2.02{\pm}0.78$
WD0311 - 649	FORS2	1200B	2021-08-21	06:56	2700	720	$-0.16 {\pm} 0.31$
WD0325 - 857	FORS2	1200R	2021-08-22	04:06	2800	430	$0.32{\pm}0.58$
WD0342 + 195	ESPaDOnS		2022-02-21	06:40	5200	150	$-2.04{\pm}0.97$
WD 0343 + 438	ESPaDOnS		2021-08-27	11:35	4200	152	$0.24{\pm}0.67$
WD0352 + 096	FORS2	1200R	2021-09-06	06:47	3000	440	$0.14{\pm}0.49$
WD0401 + 250	ESPaDOnS		2017-02-05	0522	3260	124	$0.47{\pm}0.87$
WD0407 + 179	FORS2	1200R	2021-09-02	09:02	2800	490	$1.06 {\pm} 0.49$
	ESPaDOnS		2021-11-29	08:39	4800	69	$3.43{\pm}1.28$
$\mathrm{WD}0426{-}049$	FORS2	1200R	2021-08-23	08:16	3000	445	$0.11{\pm}0.61$
$WD0453{+}418$	ESPaDOnS		2017-02-15	09:46	3260	110	$-0.70{\pm}0.72$
WD0503 + 147	ISIS	R600B	2019-10-08	05:45	3600	210	$-1.05 {\pm} 0.99$
		R1200R				155	$1.67 {\pm} 1.83$
	FORS2	1200B	2021 - 12 - 14	02:27	2800	610	$0.40{\pm}0.39$
$\mathrm{WD}0522{-}056$	FORS2	1200R	2021-08-26	09:23	2800	550	$-0.27 {\pm} 0.44$
$\rm WD0615{-}591$	FORS2	600B	2021-08-24	08:36	2800	415	$0.51{\pm}0.55$
$\mathrm{WD}0622{-}801$	FORS2	1200R	2021-09-02	06:39	3000	320	$2.14{\pm}1.17$
$\operatorname{WD}0700{+}256$	ESPaDOnS		2022-02-21	08:08	3600	169	$-0.80 {\pm} 9.74$
$\operatorname{WD}0732{-}427$	FORS2	1200R	2021-11-20	05:53	5600	420	$-1.17 {\pm} 0.83$
	FORS2	1200R	2021 - 12 - 12	03:30	5600	380	0.23 ± 1.14
WD0743 + 442	ESPaDOnS		2022-02-21	09:40	7060	112	$0.79{\pm}1.01$
$\mathrm{WD}0752{-}146$	ESPaDOnS		2017-01-14	12:29	3260	102	$0.88{\pm}0.94$
	ESPaDOnS		2017-02-14	03:18	3260	147	$0.39{\pm}0.76$
$\mathrm{WD}0809{+}177$	ESPaDOnS		2018-02-04	02:32	2268	68	$0.24{\pm}1.94$
$\mathrm{WD}0823{-}073$	FORS2	1200R	2021 - 12 - 15	06:44	2800	530	$0.39{\pm}0.50$
$\mathrm{WD}0836{-}501$	FORS2	1200B	2021-12-12	05:44	3000	495	$0.40{\pm}0.90$

STAR	INSTRUMENT	Grism/	DATE	UT	Exp	S/N	$\langle B_z \rangle$
		Grating	yyyy-mm-dd	hh:mm	(s)	$\rm \AA^{-1}$	(kG)
	FORS2	1200B	2021-12-13	04:57	3000	470	$-0.17 {\pm} 0.92$
WD0858 + 363	ESPaDOnS		2022-02-22	09:24	7060	178	$0.52{\pm}0.96$
	ESPaDOnS		2022-02-23	12:27	7060	137	$-0.73{\pm}1.45$
WD0943 + 441	ESPaDOnS		2016-01-17	13:52	4620	196	$-0.00 {\pm} 0.46$
	ESPaDOnS		2016-01-25	11:46	3400	127	$-1.84{\pm}0.85$
	ESPaDOnS		2016-10-19	15:12	3360	156	$-0.47 {\pm} 0.37$
	ESPaDOnS		2016-12-21	15:48	3360	170	$0.11{\pm}0.46$
WD0954 - 710	FORS2	1200R	2021 - 12 - 14	05:33	2700	620	$-0.05 {\pm} 0.60$
WD1005 + 642	ESPaDOnS		2018-01-30	10:46	2268	90	$-1.76{\pm}1.48$
WD1008 - 242	FORS2	600B	2022-01-01	06:59	3000	370	$ V/I \sim 1.5\%$
	FORS2	300V	2022-02-10	01:12	1800	290	$ V/I \sim 1.5\%$
WD1026 + 023	FORS2	1200R	2022-02-11	03:50	2800	480	$0.27 {\pm} 0.74$
$WD1032{-}671$	FORS2	1200R	2021-12-14	06:32	2700	590	$0.32{\pm}0.61$
	FORS2	1200R	2021-12-18	05:56	2700	610	$0.22{\pm}0.45$
WD1049 - 158	FORS2	1200R	2021-12-15	07:42	2800	370	$-1.51{\pm}0.77$
	FORS2	1200R	2022-01-19	05:49	2800	485	$-0.76 {\pm} 0.60$
$ND1052{+}273$	ISIS	R600B	2019-04-20	22:46	3600	260	$1.75{\pm}1.77$
		R1200R				130	$-1.55{\pm}1.05$
	ESPaDOnS		2018-02-04	12:27	3468	75	-5.45 ± 2.30
	ESPaDOnS		2018-02-07	13:07	3468	69	-2.25 ± 2.24
ND1053 - 550	FORS2	1200R	2022-01-13	07:06	2800	550	$0.30{\pm}0.43$
$WD1104{+}602$	ESPaDOnS		2017-01-16	13:56	3260	113	$-1.61{\pm}0.84$
ND1143 + 321	ESPaDOnS		2017-01-12	12:24	3260	118	$-1.00{\pm}0.81$
	ESPaDOnS		2018-02-01	13:28	2268	50	-1.13 ± 1.42
$WD1225{-}079$	FORS2	1200B	2021-12-18	07:58	3000	445	$0.65 {\pm} 0.91$
ND1229 - 503	FORS2	600B	2022-01-18	06:34	2700	560	$-0.37{\pm}0.84$
$WD1310{+}583$	ESPaDOnS		2018-02-07	14:11	3468	68	$-0.18{\pm}2.61$
WD1319 + 466	ESPaDOnS		2017-05-14	08:54	4800	114	$0.62{\pm}1.05$
WD1322 - 599	FORS2	1200R	2021-08-22	00:18	3000	345	-1.52 ± 3.16
$ND1333{+}487$	ESPaDOnS		2022-02-17	14:57	5200	161	$-0.45 {\pm} 0.69$
$ND1337{+}705$	ESPaDOnS		2017-01-22	13:54	3260	195	$0.05 {\pm} 0.63$
	ESPaDOnS		2017-03-04	10:14	3260	240	$0.00{\pm}0.47$
$WD1344{+}572$	ISIS	R600B	2019-04-20	23:27	2400	265	$1.52{\pm}1.47$
		R1200R				130	$0.85{\pm}0.67$
	ESPaDOnS		2019-03-18	13:09	4148	202	$-0.12{\pm}0.52$
	ESPaDOnS		2019-06-10	08:05	4188	200	$0.05{\pm}0.48$
WD1443 + 295	ESPaDOnS		2022-02-20	12:48	7060	148	$2.20{\pm}0.99$
WD1509 + 322	ESPaDOnS		2018-02-07	15:14	3468	55	$-0.47 {\pm} 2.86$
			2022-02-17	09:03	6200	155	$-0.16 {\pm} 0.56$
WD1511 - 200	ESPaDOnS		2022-02-20	14:28	4320	134	-1.6 ± 1.24
$WD1544{+}380$	ESPaDOnS		2021-08-27	06:12	7060	164	$-0.16 {\pm} 0.62$
WD1546 - 398	FORS2	600B	2022-04-09	08:13	2400	385	$-0.32{\pm}0.90$
WD1559 + 369	ESPaDOnS		2021-08-31	05:58	5600	154	$-2.06{\pm}1.09$
WD1601 + 581	ESPaDOnS		2018-06-22	06:10	3468	137	$0.48 {\pm} 0.58$
WD 1704+481.1	ESPaDOnS	(SB2)	2022-02-21	15:03	5600	162	$-6.39{\pm}1.01$
WD 1704+481.2	ESPaDOnS	(SB2)	2021-09-02	07:08	5600	162	$6.46{\pm}4.18$

 Table 1. continued.

Table 1. continued.

STAR	INSTRUMENT	Grism/	DATE	UT	Exp	S/N	$\langle B_z \rangle$
		Grating	yyyy-mm-dd	hh:mm	(s)	$\rm \AA^{-1}$	(kG)
WD 1713+695	ESPaDOnS		2017-02-04	15:36	3260	175	1.25 ± 0.65
WD1716 + 020	ESPaDOnS		2022-07-12	11:16	6200	145	$-0.08 {\pm} 0.65$
$WD1752{-}249$	FORS2	1200R	2021-06-09	07:33	2400	310	$-0.53{\pm}1.19$
WD1752 + 331	ESPaDOnS		2021-08-27	09:47	3600	130	$-1.13 {\pm} 0.75$
$\operatorname{WD}1807{+}299$	ISIS	R600B	2019-04-21	03:12	2400	310	$3.71{\pm}1.51$
		R1200R					$2.89{\pm}1.34$
$\operatorname{WD}1911{+}536$	ESPaDOnS		2018-06-21	08:28	1668	112	$0.89{\pm}0.83$
WD 1911 + 135	ESPaDOnS		2022-07-11	11:34	5220	150	$-0.54{\pm}0.63$
$\rm WD1916{-}362$	FORS2	1200R	2018-05-26	06:55	2700	675	$-0.96 {\pm} 0.62$
WD 1927 + 112	ESPaDOnS		2021-09-02	08:25	3000	167	$0.54{\pm}0.78$
$WD 1934{+}264$	ISIS	R600B	2019-10-07	21:43	3600	365	$0.89{\pm}1.31$
		R1200R				235	$-0.38{\pm}0.58$
	ISIS	R600B	2019-10-10	22:48	3600	315	$2.95{\pm}1.51$
4		R1200R				235	$-1.36{\pm}1.36$
	ESPaDOnS		2019-06-09	12:35	3400	200	$1.11 {\pm} 0.65$
$\rm WD2040{-}392$	FORS2	1200R	2018-05-26	09:31	2700	635	$-0.75 {\pm} 0.54$
$\rm WD2118{-}262$	ESPaDOnS		2019 - 11 - 15	06:28	2268	180	$-0.21{\pm}0.67$
$\operatorname{WD}2126{+}734$	ESPaDOnS		2015 - 10 - 31	05:05	3256	260	$0.26 {\pm} 0.40$
$\operatorname{WD}2136{+}828$	ESPaDOnS		2016-06-10	14:29	3400	172	$-0.24{\pm}0.57$
$\rm WD2133{-}135$	ISIS	R600B	2019-10-07	22:51	3600	245	$-0.56{\pm}1.21$
		R1200R					$0.00{\pm}1.13$
$WD2147{+}280$	ESPaDOnS		2021-08-29	11:41	7060	164	$0.35{\pm}0.48$
$WD2149{+}021$	ESPaDOnS		2015 - 10 - 31	07:06	3256	268	$0.39{\pm}0.36$
$\operatorname{WD}2210{+}565$	ESPaDOnS		2018-06-30	14:42	1368	44	2.13 ± 2.88
	ESPaDOnS		2018-07-02	14:17	3468	87	$2.81{\pm}1.13$
	ESPaDOnS		2018 - 10 - 02	09:42	2268	57	$0.86{\pm}1.38$
$\rm WD2305{-}220$	FORS2	1200R	2021-08-26	08:25	2800	580	$-0.08 {\pm} 0.45$
$\mathrm{WD}2307{-}691$	FORS2	600B	2021-08-21	01:01	2700	275	$ V/I \leq 0.05\%$
$\rm WD2316{-}173$	ISIS	R600B	2019-10-08	21:25	3600	210	$10.0{\pm}12.0$
		R1200R				170	$ V/I \leq 0.20\%$
$\% \ {\rm WD} 2329{+}407$	ESPaDOnS		2021-08-29	10:02	4200	163	$-0.52{\pm}0.63$
$\rm WD2333{-}165$	FORS2	1200R	2021-08-21	03:47	2700	670	$0.00 {\pm} 0.37$

Table 2. Physical parameters of the WDs checked for magnetic field inthe context of a volume-limited survey.

		Spectral	a		$T_{\rm eff} M$	Age		$\overline{\langle B \rangle}$	D.(
	STAR	Class	G	ATM	(K) (M_{\odot})	(Gyr)	(pc)	(MG)	References
$\mathrm{WD}2359{-}434$	LAWD 96	DAH	12.9	Н	8428 0.82	1.774	8.3	0.10	B&L21
$\mathrm{WD0000}{-}345$	LAWD 1	DC	14.9	He	$6332 \ 0.66$	2.86	14.8	0	B&L21
$\rm WD0000{-}170$	EGGR 508	DB	14.6	He	$12868 \ 0.62$	0.36	38.1	0	Ftw
$\mathrm{WD0002}{+}729$	GD 408	DBZ	14.3	He	$13788 \ 0.63$	0.30	34.5	0	Itw
$\mathbf{WD0004}{+}122$	LP 464-57	DCH	16.3	He	5098 0.69	6.80	17.5	100	B&L21
$\mathbf{WD0009}{+}501$	EGGR 381	DAH	14.2	Η	$6483 \ 0.74$	3.23	10.9	0.25	B&L21
$\mathrm{WD}0011{-}721$	L 50-73	DAH	15.0	Η	$6275 \ 0.52$	1.72	18.8	0.37	B&L21
$\mathrm{WD}0011{-}134$	G 158-45	DAH	15.8	Η	5871 0.72	4.18	18.6	12	B&L21
$\rm WD0038{-}226$	EGGR 246	DQpec	14.3	He	$5368 \ 0.56$	4.55	9.1	0	B&L21
$\mathrm{WD}0041{-}102$	Feige 7	DBAH	14.5	He	$21341 \ 1.14$	0.35	31.1	20	Lie+77
WD0046 + 051	Wolf 28	DZ	12.3	He	$6455 \ 0.74$	3.48	4.3	0	B&L21
WD0115 + 159	Wolf 1516	DQ	13.8	He	$9693 \ 0.71$	0.96	16.8	0	B&L21
$\mathrm{WD}0121{-}429\mathrm{A}$		DAH	14.7	Н	$6035 \ 0.69$	3.44	18.5		B&L21
WD0121-429B	LP 991-16	DC	14.7	He	$6035 \ 0.69$	3.86	18.5	0	B&L21
WD 0123-262	EGGR 307	DC	15.0	He	7204 0.80	2.94	16.6	0	B&L21
WD 0125+135	CHSS 3246	DA	14.3	Н	13094 0.56	0.27	37.6	0	Ftw, Etw
WD 0126 + 508	GD 277	DA	13.5	Н	22090 0.63	0.04	38.4	0	Etw
WD 0126+101	Wolf 72	DA	14.4	Н	8516 0.39	0.59	29.3	0	S&S95
WD 0133-116	V* ZZ Cet	DA	14.2	Н	11832 0.57	0.37	32.7	0	Ftw
WD 0135-052A	LAWD 10	DA	12.7	Н	7470 0.47	0.99	12.6	0	B&L21
WD 0135-052B	LAWD 10	DA	12.7	Н	6920 0.52	$1.35 \\ 0.09$	12.6	0	B&L21
WD0134 + 833 WD0141 - 675	GD 419 L 88-59	DA DAZ	$13.1 \\ 13.7$	H H	$\begin{array}{c} 19003 \ 0.65 \\ 6350 \ 0.58 \end{array}$	1.96	27.1 9.7	0 0	B&L18, Etw B&L21
WD 0141 = 073 WD 0142 + 312	EGGR 519	DAZ	13.7	Н	$8965 \ 0.38$	0.54	9.7 36.6	0	S&S95
WD 0142+312 WD 0145+234	WD 0145+234	DA	14.7	Н	$12989 \ 0.41$	$0.34 \\ 0.35$	29.4	0	Itw
WD 0143+234 WD 0148+641	EGGR 268	DA	13.9	Н		1.00	17.3	0	B&L21
WD 0148+041 WD 0148+467	GD 279	DA	13.5 12.5	Н	$14291 \ 0.61$	0.24	16.5	0	B&L21 B&L21
WD 0205+250	LAWD 11	DA	13.2	Н	$16931 \ 0.41$	0.06	39.1	0	S&S95, B&L18, Etw
WD 0208 - 510	HD 13445B	DQ	13.1	He	8180 0.59	1.25	10.8	0	B&L21
WD 0208+396	EGGR 168	DAZ	14.4	Н	$7196 \ 0.55$	1.33	17.2	0	B&L21
WD 0210-083	LP 649-67	DA	13.7	Н			16.7	0	B&L21
WD0214 + 568	LAWD 12	DA	13.6	Н			39.7	0	S&S95, Etw
WD0227 + 050	Feige 22	DA	12.8	Н	$18963 \ 0.55$	0.06	26.5	0	Azn04, Etw
WD 0230-144	EGGR 471	DA	15.6	Н	$5393 \ 0.57$	3.35	16.7	0	B&L21
$\mathrm{WD}0233\mathrm{-}242\mathrm{A}$		DAH	15.7	Н	4875 0.66	8.07	18.5	3.8	B&L21
$\rm WD0233{-}242B$	LP 830-14	DC?	15.7	He?	$4875 \ 0.66$	7.06	18.5	0	B&L21
WD0231 + 570	GD 283	DA	13.8	Н	$12657 \ 0.63$	0.36	26.7	0	Itw
$\operatorname{WD}0232{+}525$	EGGR 314	DAH	13.9	Н	$17350 \ 0.82$	0.23	28.8	0.01	B&L21, Itw, Etw
WD0245 + 541	EGGR 473	DAZ	15.1	Н	4942 0.59	6.53	10.9	0	B&L21
$\mathbf{WD0301}{+}059$	SDSS J030350.63 $+060748.9$	DAH	15.0	Н	$20823 \ 1.18$	0.44	31.3	200	L&B20
$WD0302{+}621$	GD 426	DA	15.0	Н	$11032 \ 0.68$	0.58	38.1	0	S&S95
$\mathrm{WD0310}{-}688$	CPD-69 177	DA	11.4	Η	$15865 \ 0.66$	0.19	10.4	0	B&L21
$\rm WD0311{-}649A$	WT 106	DA uDD	13.3	Η	$12000 \ 0.40$	0.22	36.6	0	Ftw
$\rm WD0311{-}649B$	WT 106	DA uDD	13.3	Η	$12300 \ 0.55$	0.32	36.6	0	Ftw

BAGNULO & LANDSTREET

Table 2. continued.

$ \begin{array}{c c c c c c c c c c c c c c c c c c c $	
WD 0311-563 Gaia EDR3 4733604373137759616 DA 14.6 H 10984 0.60 0.49 34.8 0 Ftw WD 0316-849 V* CL Oct DAH 14.8 H 26465 1.27 0.33 29.4 300 Bar+95	
WD 0316-849 V* CL Oct DAH 14.8 H 26465 1.27 0.33 29.4 300 Bar+95	
WD 0322-019 EGGR 566 DAZH 15.9 H 5165 0.61 5.49 16.9 0.12 B&L21	
WD 0341+182 Wolf 219 DQ 15.1 He 6837 0.63 1.97 18.9 0 B&L21	
WD 0342+195 Wolf 222 DA 14.2 H 12551 0.75 0.48 28.2 0 Etw	
WD 0343+438 Wolf 226 DA 14.0 H 13660 0.61 0.27 31.9 0 Etw	
WD 0346-011 GD 50 DA 14.0 H 39304 1.26 0.10 31.0 0 Azn+04	
WD 0352+096 HZ 4 DA 14.5 H 14516 0.79 0.36 35.0 0 S&S95, Fw	
WD 0357+081 G 7-16 DA 15.7 H 5461 0.54 2.76 18.6 O B&L21	
WD 0401+250 G 8-8 DA 13.8 H 12318 0.63 0.39 26.5 0 S&S95, Etw	
WD 0407+179 HZ 10 DA 14.2 H 12985 0.60 0.31 34.1 0 S&S95, Etw, Ftw	
WD 0413-077 * omi02 Eri B DA 9.5 H 16265 0.57 0.13 5.0 0 B&L21	
WD 0415-594 * eps Ret B DA 12.5 H 14270 0.51 0.18 18.3 0 B&L21	
WD 0423+120 EGGR 169 DC 15.3 He 6153 0.71 3.74 16.0 0 B&L21	
WD 0426-049 HE 0426-0455 DA 14.5 H 14099 0.64 0.27 39.3 0 Ftw	
WD 0426+588 EGGR 180 DC 12.3 He 7294 0.72 2.19 5.5 0 B&L21	
WD 0433+270 HD 283750B DA 15.6 H 5534 0.60 3.23 17.4 0 B&L21	
WD 0435-088 EGGR 41 DQ 13.6 He 6601 0.60 2.02 9.4 0 B&L21	
WD 0453+418 GD 64 DA 14.0 H 14266 0.49 0.17 38.1 0 S&S95, Etw	
WD 0503-174 LP 777-1 DAH 15.8 H 5345 0.50 2.69 19.3 4.3 B&L21	
WD 0503+147 KUV 05034+1445 DB 14.1 He 15345 0.57 0.18 38.6 0 Itw, Ftw	
WD 0522-056 UCAC4 423-009416 DA 13.9 H 17078 0.62 0.13 35.7 0 Ftw	
WD 0548–001 EGGR 248 DQH 14.4 He 6053 0.65 3.35 11.2 5 B&L21	
WD 0552-106 UCAC4 398-010797 DZ 14.9 He 6578 0.68 2.71 15.3 0 B&L21	
WD 0552-041 EGGR 45 DZ 14.2 He 4822 0.64 7.00 6.4 0 B&L21	
WD 0553+053 EGGR 290 DAH 14.0 H 5729 0.68 3.96 8.1 15 B&L21	
WD 0615-591 WG 8 DB3+ 14.0 He 15457 0.58 0.18 36.1 0 Ftw	
WD 0622-801 EC 06220-8010 DA 14.9 H 13396 0.86 0.53 35.7 0 Ftw	
WD 0642–166 * alf CMa B DA 8.5 H 10896 0.44 0.34 2.7 0 B&L21	
WD 0644+025 EGGR 484 DA 15.6 H 7109 0.97 4.31 18.1 0 B&L21	
WD 0644+375 LAWD 23 DA 12.1 H 21393 0.71 0.07 17.1 0 B&L21	
WD 0655-390 L 454-9 DA 15.0 H 6369 0.64 2.26 16.5 0 B&L21	
WD 0657+320 EGGR 485 DA 16.3 H 4873 0.52 5.44 19.6 0 B&L21	
WD 0700+256 UCAC4 578-037125 DBA 13.9 He 11675 0.58 0.43 25.6 0 Etw	
WD 0708-670 SCR J0708-6706 DCH 16.0 He 4847 0.48 4.95 17.0 200 B&L21	
WD 0727+482A EGGR 52A DA 15.3 H 5225 0.63 5.47 11.1 0 B&L21	
WD 0727+482B EGGR 52B 15.6 H 4775 0.60 7.56 11.1 0 B&L21	
WD 0728+642 EGGR 321 DA H? 16.0 H 5140 0.48 3.06 20.0 0 B&L21	
WD 0732-427 LAWD 24 DA 14.2 H 15030 0.70 0.26 33.7 0 Ftw	
$WD 0736 + 053 alf CMi B = Procyon B \qquad DQZ \qquad 10.9 \text{ He} 7585 \ 0.55 1.25 3.5 0 B\&L21$	
WD 0738-172 LAWD 25 DZA H? 13.0 He 7982 0.66 1.41 9.1 0 B&L21	
WD 0743-336 VB 3 DC 16.3 H 4293 0.46 6.58 15.4 0 B&L21	
WD 0743+442 GD 89 DA 14.9 H 15196 0.89 0.40 38.3 0 Etw	
WD 0747+073.1 EGGR 426 DC 16.6 H 4281 0.46 6.68 18.2 0 B&L21	
WD 0747+073.2 EGGR 427 DC 16.3 H 4680 0.51 6.20 18.1 0 B&L21	

		Spectral			$T_{\rm eff} M$	Age	d	$\overline{\langle B \rangle}$	
	STAR	Class	G	ATM		-			References
WD 0752-676	LAWD 26	DA	13.8	Н	5630 0.55	2.56	8.2	0	B&L21
WD 0751 - 252	SCR J0753-2524	DA	16.0	Н	4939 0.52	4.90	17.8	0	B&L21
WD 0752 - 146	EGGR 57	DA+dMe	13.6	Н	19400 0.58	0.06	39.1	0	S&S95, Etw
WD 0806-661	L 97-3	DQ	13.7		10721 0.66	0.65	19.2	0	B&L21
WD 0810-353	UPM J0812-3529	DAH	14.3	Н	6239 0.70	3.16	11.2	30	B&L21
WD 0809+177	PM J08126+1737	DA	13.4	Н	16027 0.64	0.18	27.0	0	Etw
WD 0810 + 489	G 111-64	DC	14.9	He	6709 0.65	2.17	17.1	0	B&L21
WD 0816-310	SCR J0818-3110	DZH	15.4		6754 0.74	3.03	19.4		B&L21
WD 0821 - 669	SCR J0821-6703	DA	15.1	Н	4793 0.52	5.75	10.7	0	B&L21
WD 0823-073	UCAC4 413-046149	DA	14.0	Н	15369 0.58	0.17	35.5	0	Ftw
WD 0836 - 501	UPM J0837-5017	DA	14.6	Н	12484 0.80	0.56	31.7	0	Ftw
WD 0839-327	CD-32 5613	DA	11.8	Н	9086 0.47	0.61	8.5	0	B&L21
WD 0840-136	LP 726-1	DZ	15.6	He	5388 0.68	5.89	14.8	0	B&L21
WD 0856 - 007	LP 606-32	DAZ	16.1	Н	4997 0.55	5.22	18.3	0	B&L21
WD 0858+363	V* VW Lyn	DA	14.6	Н	11719 0.67	0.48	34.0	0	Etw
WD 0859 - 039	RE J090217-040712	DA	13.2	Н	23798 0.56	0.10	37.9	0	Azn+04, Kaw+07, B&L18
WD 0912+536	EGGR 250	DCH	13.8	He	7454 0.79	2.63	10.3		B&L21
WD 0912 + 000 WD 0943 + 441	LAWD 32	DA	13.3	Н	13820 0.42	0.15	32.0	0	B&L18, Etw
WD 0945+245	PG 0945+246	DAH (DD?)	14.3		17919 0.90	0.10	36.2		Lie+93
WD 09540 + 240 WD 0954 - 710	L 64-27	DAII (DD.) DA	13.5	Н	$14274 \ 0.50$	0.20 0.17	30.2 30.6	010	Ftw
WD 0959+149	EGGR 252	DC	15.3	He	6779 0.70	2.63	19.4	0	B&L21
WD 0000 + 110 WD 1005 + 642	GD 462	DA	13.7	Н	19684 0.60	0.06	39.4	0	Etw
WD 1000 + 012 WD 1008 - 242	UCAC4 328-061594	DAH? DQH?		Н	21652 1.15	0.34	39.7		Ftw
WD 1008 242 WD 1008+290	LP 315-42	DQpecH	16.5	He	3962 0.41	5.99	14.7		B&L21
WD 1009 - 184	WT 1759	D Qpeen DZH	15.3	He	$6394 \ 0.69$	3.04	18.1		B&L21
WD 1019+637	EGGR 350	DA	14.6	Н	6801 0.61	1.77	15.9	0.10	B&L21
WD 1026+023	PG 1026+024	DA	14.3	Н	12611 0.61	0.35	33.6	0	Ftw
WD 1020+029 WD 1031-114	EGGR 70	DA	13.0	Н	25387 0.60	0.00	35.7	0	S&S95, B&L18
WD 1032-671	UCAC4 114-031850	DA	13.4	Н	18778 0.86	0.02	23.6	0	Ftw
WD 1032 011 WD 1033+714	LP 37-186	DC	16.6	Н	4693 0.68	9.01	17.6	0	B&L21
WD 1036 - 204	EGGR 535	DQpecH	15.8	He	$5754 \ 0.94$	6.19	14.1		B&L21
WD 1042-690	WG 17	DA+dM	12.7	Н	21000 0.50	0.03	29.3	0	Azn+04
WD 1043-188	BD-18 3019B	DQpec	15.4		5736 0.50	2.52	18.8	0	B&L21
WD 1049-158	HE 1049-1552	DA	14.4	Н	19295 0.85	0.18	38.7	0	Ftw
WD 1052+273	Ton 556	DA	14.1	Н	22501 0.86	0.10	37.8	0	S&S95, Itw, Etw
WD 1052 + 210 WD 1053 - 550	LAWD 33	DA	14.2	Н	$14225 \ 0.61$	0.24	35.4	0	Ftw
WD 1055 - 072	LAWD 34	DC	14.2		7388 0.81	2.82	12.3	0	B&L21
WD 1000 - 012 WD 1104 + 602	EGGR 75	DA	13.8		18319 0.69	0.13	34.5	0	S&S95, Etw
WD 1101 + 002 WD 1105 - 340	SCR J1107-3420A	DAH+dM	13.7	Н	13602 0.66	0.31	26.2		L&B19
WD 1105 - 048	EGGR 76	DAH+dM	13.1	Н	15701 0.57	0.15	24.8		Azn+04, B&L18
WD 1105 048 WD 1116-470	SCR J1118-4721	DC H?	15.1 15.4		5910 0.62	3.40	17.0	0.01	B&L21
WD 1116+026	GD 133	DO II. DAZ	14.6	Н	$12157 \ 0.63$	0.40	38.2	0	B&L18
WD 1121+216	Ross 627	DA	14.1	Н	7373 0.61	1.45	14.7	0	B&L21
WD 1121 + 210 WD 1132 - 325	* 20 Crt B	DC	14.5	Н	$5420 \ 0.66$	4.90	9.6	0	B&L21
WD 1132 320 WD 1134+300	GD 140	DA	12.5	Н	21336 0.94	0.17	15.7	0	B&L21
WD 1134 + 500 WD 1142 - 645	LAWD 37	DQ	12.0 11.4		8429 0.71	1.37	4.6	0	B&L21
		- ~			0.120 0.11	1.01	1.0	v	

Table 2. continued.

		Spectral			$T_{\rm eff} M$	Age	d	$\overline{\langle B \rangle}$	-
	STAR	Class	G	ATM					References
WD 1143+321	EGGR 185	DA	13.7	Н	15733 0.61	0.17	31.3	0	S&S95, Etw
WD 1145-747	SSSPM J1148-7458	DC	17.2	Н	3821 0.44	7.62	20.0	0	B&L21
WD 1148+687	PM J11508+6831	DA	15.1	Н	6696 0.75	3.05	17.1	0	B&L21
WD 1202-232	LP 852-7	DAZ	12.7	Н	8540 0.57	0.89	10.4	0	B&L21
WD 1208 + 576	G 197-47	DAZ	15.6	Н	5829 0.58	2.44	20.0	0	B&L21
WD 1223-659	WG 21	DAZ	13.9	Н	7582 0.53	1.11	15.4	0	B&L21
WD 1225 - 079	PG 1225-079	DZA	14.7	He	11727 0.76	0.62	32.7	0	Ftw
WD 1229 - 502	UCAC4 198-073015	DA	13.5	Н	18011 0.58	0.09	32.8	0	Ftw
WD 1236-495	WG 22	DA	13.8	Н	11359 1.04	1.57	14.8	0	B&L21
WD 1257 + 037	Wolf 457	DA	15.6	Н	5650 0.70	4.57	16.5	0	B&L21
WD 1309+853	EGGR 436	DAH	15.8	Н	5254 0.63	5.27	16.5	5.4	B&L21
WD 1310 - 472	NAME ER 8	DC	16.7	Н	$3855\ 0.42$	7.10	16.8	0	B&L21
WD 1310 + 583	PG 1310+583	DA	14.1	Н	$10312 \ 0.45$	0.41	30.8	0	S&S95, Etw
WD 1316 - 215	LP 854-50	DA	16.5	Н	5882 0.99	6.33	19.8	0	B&L21
WD 1010 210 WD 1315-781	LAWD 45	DAH	16.0	Н	$5542 \ 0.66$	4.35	19.3	5.6	B&L21
WD 1319 + 466	PG 1319+466	DA	10.0 14.5	Н	$14625 \ 0.84$	0.40	32.9	0	S&S95, Etw
WD 1313 + 400 WD 1322 - 599	Gaia EDR3 5869567658943170048		14.8	Н	11506 0.68	0.40 0.53	35.9	0	Ftw
WD 1322-333 WD 1327-083	BD-07 3632	DA	14.0 12.4	Н	$11500 \ 0.08$ $14562 \ 0.59$	0.03 0.21	16.1	0	B&L21
WD 1327-003 WD 1333+487	GD 325	DB	12.4 14.1		$14502 \ 0.53$ $14575 \ 0.54$	0.21 0.20	36.9	0	Etw
WD 1333 + 487 WD 1334 + 039	Wolf 489	DA	14.1	Н	4858 0.48	4.42	14.7	0	B&L21
WD 1334 + 039 WD 1337 + 705	LAWD 52	DB	12.8	He	21478 0.64	0.06	26.5	0	S&S95, B&L18, Etw
WD 1337 + 703 WD 1338 + 052	LSPM J1341+0500	DD DC	12.0 16.3	Н	4022 0.44	7.09	14.7	0	B&L21
WD 1333+032 WD 1344+572	PG 1344+573	DA	10.5 13.5	Н	$14022 \ 0.44$ $14093 \ 0.64$	0.27	25.0	0	S&S95, Itw, Etw
WD 1344 + 572 WD 1345 + 238	EGGR 438	DA DA	15.3 15.3	Н	4576 0.46	5.40	11.9	0	B&L21
WD 1345+238 WD 1350-090	PG 1350-090	DAH	13.3 14.5	Н	4570 0.40 8881 0.80	1.40	19.7		B&L21 B&L21
WD 1350-090 WD 1408-591	VVV J141159.32-592045.7	DAII DA	14.0 14.6	Н	6653 0.66	1.41 2.12	19.7	0.45	B&L21 B&L21
WD 1408 - 591 WD 1422 + 095	GD 165	DA DA	14.0 14.3	Н	$12390 \ 0.64$	0.39	33.3	0	B&L18
		DA DA	14.3 13.4	Н	$12390 \ 0.04$ $12146 \ 0.67$	0.39 0.45		0	
WD 1425 - 811 WD 1443 + 295	V* MY Aps Ton 213	DA DA					20.9	0	Lan+12
			14.5	Н	12443 0.58	0.34	38.4		Etw B ⁶ -L 21
WD 1444-174	LP 801-9 GD 340	DA	16.2	Н	4980 0.87	9.62	13.3	0	B&L21
WD 1508+637		DA	14.7	Н	10317 0.57	0.55	34.8	0	S&S95
WD 1509 + 322 WD 1511 - 200	GD 178	DA	14.1	Н	14770 0.66	0.25	34.2	0	S&S95, Etw
	Gaia EDR3 6255777749623059584		14.1	H H	10902 0.59	0.49	27.6	0	Etw B ⁶ -L 21
WD 1532+129	G 137-24	DZH	15.6	He	5790 0.56	2.96	19.3 27 5		B&L21
WD 1544+380	HS 1544+3800	DA	14.5	Н	13288 0.64	0.32	37.5	0	Etw B ⁶ -L 21
WD 1544-377	HD 140901B	DA	13.0	H H	10392 0.62	0.59	15.2	0	B&L21
WD 1546-397	UCAC4 251-083082	DB	14.4		13358 0.57	0.28	37.8	0	Ftw St-Cor
WD 1550+183	GD 194	DA	14.8	Н	14811 0.86	0.41	36.9	0	S&S95
WD 1559+369	Ross 808	DA	14.4	Н	11119 0.59	0.46	32.8	0	S&S95, Etw
WD 1601+581	PG 1601+581	DA	13.8	Н	15563 0.61	0.18	32.4	0	S&S95, Etw
WD 1620-391	CD-38 10980	DA	11.0	H H	24073 0.64	0.03	12.9	0	B&L21
WD 1626+368	Ross 640	DZA	13.8		9381 0.72	1.06	15.9	0	B&L21
WD 1630+089	G 138-38	DA	14.9	Н	5594 0.59	3.00	12.9	0	B&L21
WD 1633+572	EGGR 258	DQ	14.8	He	6126 0.58	2.43	14.8	0	B&L21
WD 1632+177A	PG 1632+177	DAZ	13.1	Н	8900 0.40	0.54	25.6	0	S&S95, B&L18
WD 1632+177B	PG 1632+177	DAZ	13.1	Η	11200 0.53	0.40	25.6	0	S&S95, B&L18

		Spectral			$T_{\rm eff} M$	Age	d	$\overline{\langle B \rangle}$	
	STAR	Class	G	ATM					References
WD 1633+433	PG 1633+434	DAZ	14.7	Н	6516 0.68		14.5	0	B&L21
WD 1647 + 591	V* DN Dra	DA	12.3	Н	12181 0.78		10.9	0	B&L21
WD 1658+440	PG 1658+441	DAH	14.8	Н	29612 1.28		31.7		Sch+92
WD 1659 - 531	WG 32	DA	13.5	Н	15050 0.65		26.7	0	Kaw+07
WD 1704+481.2	EGGR 577	DA uDD	14.4	Н	9500 0.39		39.4	0	Etw
WD 1704+481.3		DA H?	14.5	Н	14222 0.66		39.5		Etw
WD 1703-267	UCAC4 317-104829	DAH	15.0	Н	6128 0.81		13.0	8	B&L21
WD 1705+030	EGGR 494	DZ	15.1		6927 0.73		17.8	0	B&L21
WD 1713 + 695	EGGR 370	DA	13.3	Н	15732 0.61		26.3	0	B&L18, Etw
WD 1716+020	Wolf 672 A	DA	14.4	Н	12683 0.56		38.2	0	S&S95, Etw
WD 1743-132	EGGR 175	DA	14.6	Н	11900 0.57		38.8	0	S&S95
WD 1743-545	PM J17476-5436	DZA	15.9	Н	4358 0.47		13.5	0	B&L21
WD 1748+708	EGGR 372	DQH	13.8	He	5137 0.61			300	B&L21
WD 1752-249	Gaia EDR3 4067477554248982528	-	14.9	Н	13000 0.79		37.6	0	Ftw
WD 1756+827	EGGR 199	DA	14.2	Н	7188 0.52		16.3	0	B&L21
WD 1752+331	UCAC4 616-058177	DA	13.8	Н	17087 0.60		35.7	0	Etw
WD 1807+299	HD 166435B	DA	13.1	Н	22521 0.86		24.5	0	Itw
WD 1814+134	LSR J1817+1328	DA	15.6	Н	4873 0.48		15.1	0	B&L21
WD 1820+609	G 227-28	DA	15.4	Н	4823 0.46		13.7	0	B&L21
WD 1821-131	EGGR 176	DA	15.4	Н	6079 0.60		19.1	0	B&L21
WD 1823+116	UCAC4 508-079937	DA	16.3	Н	4883 0.51		19.6	0	B&L21
$\mathrm{WD}1829{+}547$	EGGR 374	DAH	15.5	Н	6711 0.90	4.37	17.0	120	B&L21
$\mathrm{WD}1900{+}705$	LAWD 73	DAH	13.2	Н	12540 1.03	1.08	12.9	200	B&L21
WD 1911 + 536	LP 141-26	DA	13.2	Η	17189 0.79	0.22	22.2	0	Etw
WD 1911+135	G 142-B2B	DA	14.1	Η	13755 0.60	0.26	33.7	0	Etw
WD 1917 + 386	EGGR 375	DC	14.5	He	$6310 \ 0.68$	3.14	11.9	0	B&L21
WD 1916 - 362	SCR J1920-3611	DB	13.6	He	21952 0.68	0.06	37.1	0	Ftw
WD1917 - 077	LAWD 74	DBQA	12.3	He	11110 0.65	0.59	10.5	0	B&L21
WD 1919 + 061	UCAC4 482-095741	DA	15.6	Н	$5908 \ 0.68$	3.49	18.1	0	B&L21
WD 1919 + 145	GD 219	DA	13.0	Н	15161 0.70	0.25	19.9	0	B&L21
WD 1927 + 111	UCAC4 507-103823	DA	13.5	Η	20414 0.59	0.05	36.6	0	Etw
WD 1934 + 264	RX J1936.3+2632	DA	13.7	Η	24228 0.95	0.12	30.1	0	Itw
WD 1935 + 276	V* PY Vul	DA	13.1	Η	12021 0.63	0.42	18.3	0	B&L21
$\mathrm{WD}1953{-}011$	LAWD 79	DAH	13.6	Η	$7790 \ 0.70$	1.54	11.6	0.5	B&L21
$\rm WD2002{-}110$	EGGR 498	DC	16.7	Η	$4577 \ 0.67$	9.28	17.3	0	B&L21
$\rm WD2007{-}303$	CD-30 17706	DA	12.3	Η	$15123 \ 0.58$	0.18	16.2	0	B&L21
$\mathbf{WD}2010{+}310$	GD 229	DBH	14.8	He	$18411 \ 1.13$	0.53	30.8	1.10	Swe+74
$\rm WD2008{-}600$	LEHPM 2-5312	DC	15.6	He	$5362 \ 0.58$	4.84	16.4	0	B&L21
$\rm WD2017{-}306$	EC 20173-3036	DC	13.6	He	10313 0.67	0.75	17.5	0	B&L21
WD2032 + 248	HD 340611	DA	11.5	Η	20144 0.59	0.05	14.8	0	B&L21
$\operatorname{WD}2039{-}202$	EGGR 141	DA	12.4	Η	$19506 \ 0.57$	0.06	21.8	0	B&L18
$\rm WD2040{-}392$	L 495-82	DA	13.7	Η	$11225 \ 0.63$	0.50	23.3	0	Ftw
$\mathrm{WD}2039{-}682$	EGGR 140	DA	13.3	Η	16419 0.90	0.34	19.6	0	B&L21
$_{\rm WD2047+372}$	EGGR 261	DAH	13.0	Η	14709 0.79	0.35	17.6	0.06	B&L21
$\mathrm{WD}2048{+}263\mathrm{A}$	G 187-8	DA?	15.4	Η	5080 0.53	4.15	19.1	0	B&L21
WD 2048+263B	G 187-8	DC?	15.4	Η	5080 0.53	4.15	19.1	0	B&L21

Table 2.continued.

		Spectral			$T_{\rm eff}~M$	Age	d	$\overline{\langle B \rangle}$	-
	STAR	Class	G	ATM	(K) (M_{\odot})	(Gyr)) (pc)	(MG)	References
$WD2049{-}253$	UCAC4 325-215293	DCH	16.0	He	$4888 \ 0.47$	4.77	18.0	25	B&L21
$\mathrm{WD}2051{-}208$	BPS CS 22880-0134	DAH	15.1	Η	$20361 \ 1.22$	0.58	31.3	0.30) Koe+98, B&L18
$\mathrm{WD}2054{-}050$	Ross 193B	DC	16.3	Η	$4416 \ 0.50$	7.07	16.2	0	B&L21
$\rm WD2057{-}493$	WT 765	DA	15.3	Η	$5118 \ 0.53$	4.06	13.3	0	B&L21
$\mathrm{WD}2105{-}820$	LAWD 83	DAZH	13.6	Η	9914 0.75	0.92	16.2	0.04	B&L21
$\operatorname{WD}2117{+}539$	EGGR 378	DA	12.4	Η	$14784 \ 0.55$	0.18	17.3	0	B&L21
$\rm WD2118{-}261$	LP 873-78	DA	12.9	Η	$19205 \ 0.66$	0.09	24.5	0	Etw
$\operatorname{WD}2124{+}550$	Ross 198	DA	14.8	Η	$13072 \ 0.84$	0.54	33.7	0	S&S95
$\mathrm{WD2126{+}734A}$	G 263-3	DA	12.9	Η	$15126 \ 0.55$	0.16	22.2	0	S&S95, B&L18, Etw
$\operatorname{WD}2136{+}828$	LAWD 88	DA	13.0	Η	$17487 \ 0.58$	0.10	26.4	0	S&S95, B&L18, Etw
$\rm WD2133{-}135$	Ross 203	DA	13.7	Η	$9927 \ 0.46$	0.47	23.4	0	Itw
$\mathrm{WD}2138{-}332$	L 570-26	DZH	14.4	He	$7413 \ 0.66$	1.69	16.1	0.05	5 B&L21
$\operatorname{WD}2140{+}207$	EGGR 148	$\mathbf{D}\mathbf{Q}$	13.2	${\rm He}$	$8893 \ 0.73$	1.24	11.0	0	B&L21
$\rm WD2140{-}072$	PHL 1716	DA	14.5	Η	8905 0.87	1.78	18.2	0	B&L21
WD2147 + 280	G 188-27	DB	14.6	He	$12003 \ 0.62$	0.44	34.7	0	Etw
$\operatorname{WD}2150{+}591$	UCAC4 747-070768	DAH	14.4	Η	$5105 \ 0.57$	5.04	8.5	0.80) B&L21
$WD2149{+}021$	EGGR 150	DA	12.8	Η	$17507 \ 0.61$	0.11	22.6	0	Jor+07, Etw
$ m WD2153{-}512$	WG 39	DQH	14.5	${\rm He}$	6549 0.55	1.84	14.9	1.30) B&L21
$\mathrm{WD}2159{-}754$	V* CD Oct	DA	15.0	Η	$8875\ 1.00$	2.75	19.0	0	B&L21
$\operatorname{WD}2210{+}565$	G 233-2	DA	14.1	Η	$16831 \ 0.66$	0.16	37.8	0	Etw
$\rm WD2211{-}392$	[OHD2001] WD J2214-390	DA	15.8	Η	$6063 \ 0.81$	4.80	18.2	0	B&L21
$\mathrm{WD}2226{-}755$	SSSPM J2231-7515	DC	16.4	Η	3911 0.44	7.23	15.0	0	B&L21
$\mathrm{WD}2226{-}754$	SSSPM J2231-7514	DC	16.2	Η	$4194 \ 0.44$	6.44	15.0	0	B&L21
$\operatorname{WD}2246{+}223$	EGGR 155	DA	14.4	Η	$10534 \ 1.02$	1.85	17.8	0	B&L21
$\mathrm{WD}2248{+}293\mathrm{A}$	EGGR 283	DA	15.3	Н	$5610 \ 0.74$	4.74	20.0	0	B&L21
$\mathrm{WD}2248{+}293\mathrm{B}$	EGGR 283	DA	15.3	Η	$5610 \ 0.74$	4.74	20.0	0	B&L21
$\mathrm{WD}2251{-}070$	EGGR 453	DZ	15.4	He	$4263 \ 0.60$	7.60	8.5	0	B&L21
$\rm WD2305{-}220$	G 275-8	DA	13.8	Н	$16049 \ 0.61$	0.16	32.8	0	Ftw
WD2307 + 548	LSPM J2309+5506E	DA	15.6	Н	$5531 \ 0.65$	4.16	16.4	0	B&L21
WD2307 - 691	HD 218572B	DB	13.6	He	$11086 \ 0.57$	0.48	21.1	0	Ftw
$\rm WD2316{-}173$	EGGR 264	DB	14.1	He	$11533 \ 0.64$	0.51	25.5	0	Itw
WD 2326 + 049	V^* ZZ Psc	DAZ	13.1	Н	$11528 \ 0.63$	0.46	17.5	0	B&L21
WD 2329 + 407	EGGR 160	DA	13.9	Н	16664 0.61	0.14	35.7	0	S&S95, Itw
WD2333 - 165	GD 1192	DA	13.4	Н	$13506 \ 0.59$	0.27	24.3	0	Ftw
$\rm WD2336{-}079$	GD 1212	DA	13.3	Н	$10872 \ 0.61$	0.52	18.7	0	B&L21
WD 2341 + 322	LAWD 93	DA	13.0	Η	$12586 \ 0.61$	0.35	18.6	0	B&L21

Key to the abbreviations used in col. 11: B&L21: original references are given in Table 1 of Bagnulo & Landstreet (2021). Etw: this work, using the ESPaDOnS instrument; Itw: this work, using the ISIS instrument; Ftw: this work, using the FORS instrument. Azn+04: Aznar Cuadrado et al. (2004); B&L18: Bagnulo & Landstreet (2018); Jor+07: Jordan et al. (2007), Kaw+07: Kawka et al. (2007); Koe+98: Koester et al. (1998) Lan+12: Landstreet et al. (2012); L&B19: Landstreet & Bagnulo (2019b); L&B20: Landstreet & Bagnulo (2020); Lie+77: Liebert et al. (1977); Lie+93: Liebert et al. (1993); S&S95: Schmidt & Smith (1995); Sch+92: Schmidt et al. (1992); Swe+94: Swedlund et al. (1974).

We note that star WD 0316-849 = RE J0317-853 = EUVE J0317-853 = V* CL Oct is often confused with star WD 0325-857 = EQ J0317-855 = LB 9802, a hot and young non magnetic WD with which it forms a physical VB system.